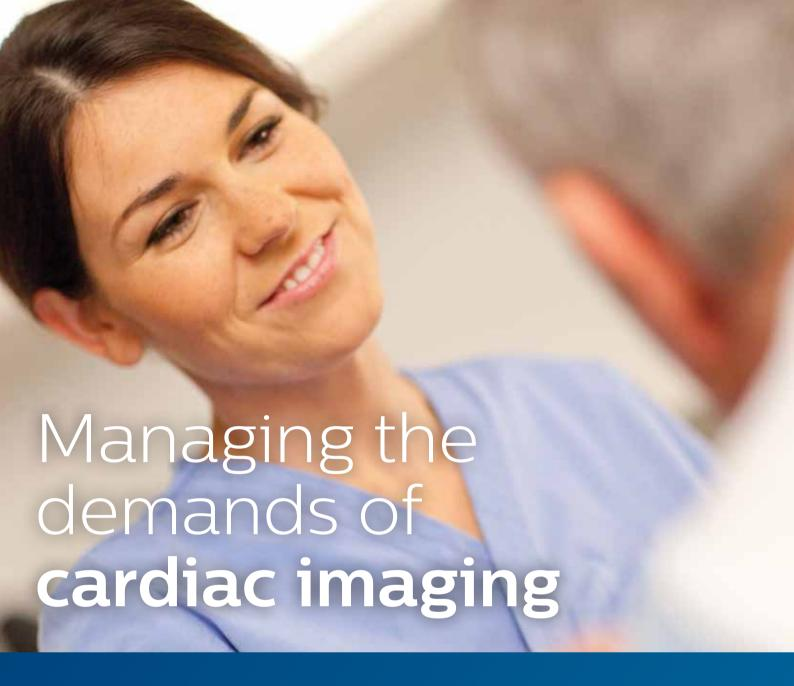


Advanced Molecular Imaging

Dependable performance, lasting value

Philips CardioMD IV



Cardiac stress/rest scans continue to be the top nuclear medicine procedure in the United States, representing about 55% of total nuclear medicine procedures.\* To effectively meet this demand, nuclear cardiology practices must also adapt to the most pressing challenges in healthcare today:

The need to optimize efficiency and patient comfort

Pressure to deliver diagnostic confidence, quickly and consistently Demand for solutions that provide economic value

## A smart investment in cardiac SPECT

Specifically designed for nuclear cardiology, the Philips CardioMD IV is a clinically proven system tailored to enhance your workflow and add value to your practice.

With the Philips CardioMD IV, you have:



A clinically proven solution



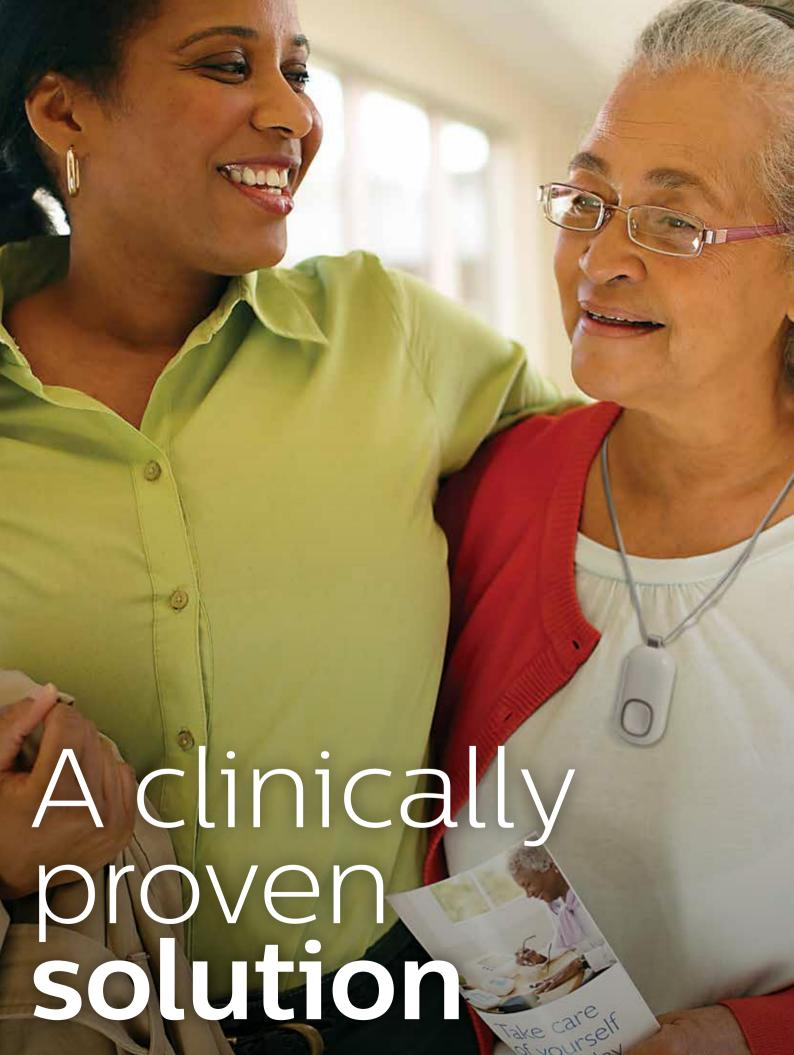
Fast imaging, enhanced confidence



Efficient workflow, effective collaboration



A partnership that goes above and beyond







The Philips CardioMD IV is an easy-to-use, clinically proven system that provides:

**Diagnostic image quality and reliability** as well as access to the latest nuclear medicine processing and review applications

An open gantry design that allows for greater flexibility in patient positioning, to provide patient comfort

A small footprint for easy siting the CardioMD IV fits in virtually any camera room without requiring costly renovations

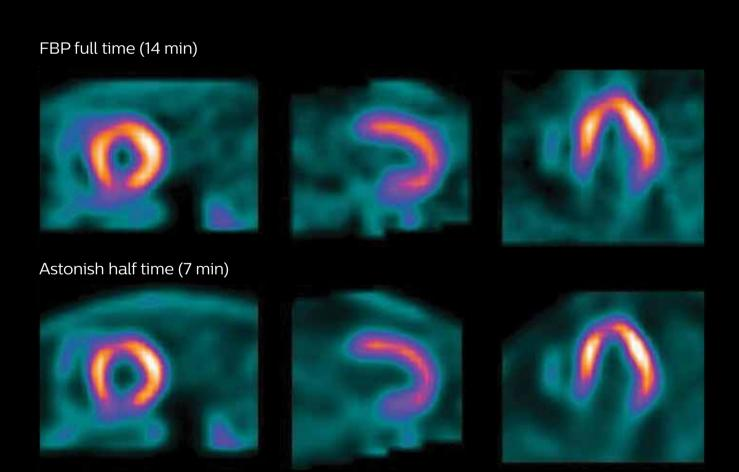
## Fast imaging, enhanced confidence

Advanced Astonish reconstruction provides half-time cardiac imaging that improves:

Diagnostic confidence

Workflow efficiency

Patient experience

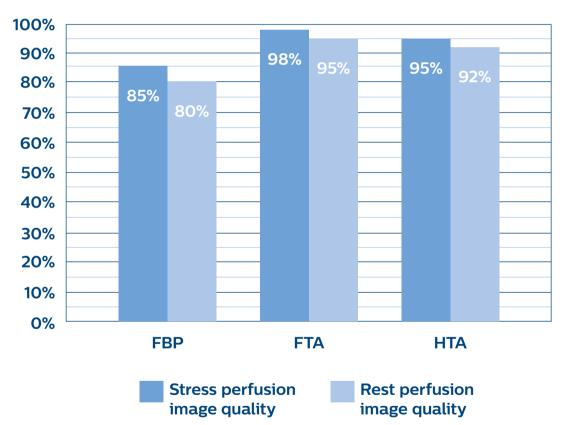


Catheterization confirmed 100% RCA

## **Significant improvement** in image quality

In a multicenter study of 187 patients, full-time and half-time Astonish processing (FTA and HTA) resulted in a signficant improvement in image quality in comparison with filtered back projection (FBP).

## Image Quality (excellent or good)

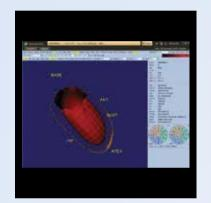


Astonish provides improvement in signal-to-noise ratio, allowing you to maintain high image quality even when SPECT scan times are shortened.



Improve workflow efficiency by providing enterprise-wide access to the latest nuclear medicine processing and review applications with IntelliSpace Portal.

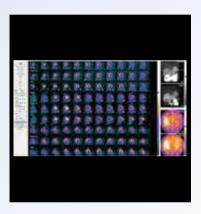
IntelliSpace Portal, a Best in KLAS\* award-winning solution, provides tools and a comprehensive analysis and processing environment for cardiac MUGA and cardiac stress/rest SPECT studies. It features the latest cardiac quantification software, including:



Cedars Sinai Cardiac Suite



Emory Cardiac Toolbox (ECTb)



Corridor4DM

Only from Philips, this powerful solution also reduces the cost of ownership for clinical applications—expanding your clinical services and keeping your system up-to-date.

With IntelliSpace Portal, you have a scalable solution that keeps evolving to help your organization adopt the latest clinical advances.



Philips offers a portfolio of innovative technologies, as well as service and support solutions to help you deliver patient-focused care and reduce operational costs—while making it easy and more cost-effective to keep your imaging system up-to-date.



With **RightFit** service agreements, Philips provides flexible coverage that meets your clinical, operational, and financial needs.



**Dedicated clinical training** and support helps you advance the knowledge and capabilities of your clinical staff.



With **24/7 support** through our customer care solutions center, Philips helps you solve problems before they can impact your day-to-day operations.



**PerformanceBridge** is an integrated portfolio of services and solutions that enable continuous organizational performance improvements.

The Philips CardioMD IV is a powerful progression of a clinically proven system that can enhance nearly every aspect of your nuclear cardiology practice. With Astonish reconstruction providing diagnostic image quality in half the time and an enhanced patient experience, it's an easy-to-own solution that will add value year after year.

All of which makes CardioMD IV the right choice in cardiac SPECT.



Cardio MD IV is not available in all markets. Please contact your local Philips sales representative for availability in your country.

© 2017 Koninklijke Philips N.V. All rights are reserved.

Philips reserves the right to make changes in specifications and/or to discontinue any product at any time without notice or obligation and will not be liable for any consequences resulting from the use of this publication.

Please visit www.philips.com

Printed in The Netherlands. 4522 991 30271 \* OCT 2017